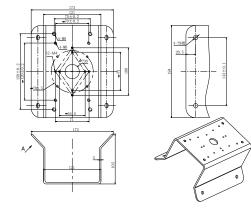
## DS-1672ZJ

**Corner Mount Bracket** 

## Features:

- For corner mounting
- Add the field view angle of camera

### Dimension:



## Installation Step:

1 Choose appropriate wall and install the 2 Screw up and fix the bracket firmly

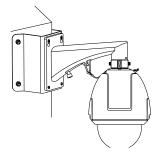
bracket with expansion bolt

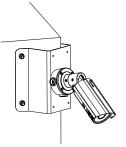


③ Complete the bracket installation and wiring for camera adoption



The bracket can be used with some wall mounting bracket, which is as followed:





Note: The actual bracket may vary from the picture above.



# Order Model:

DS-1672ZJ

#### Parameter:

Model	DS-1672ZJ
Parameter	Corner Mount Bracket
Appearance	Hikvision White
Range of	Adopted with some wall mount bracket
Application	
Dimension	194×173×105mm
Weight	1800g

## Notice:

- The site of screw hole should be noticed when using with wall mount bracket
- The bracket should be installed on flat wall
- Load capacity of pole should be more than 3 times the weight of camera and bracket
- Load capacity of clamp is 10KG